

## **About BudgIT**

BudgIT is a civic technology organization that promotes transparency in government and ensures that government works for the people. We analyze local budgets, visualize data, and have created a curriculum on local budgeting processes. We know that we all win when there's greater access to the facts. Founded in 2011, BudgIT is a pioneer in social advocacy melded with technology. Our methodology uses the most refined data-mining skills to present data to citizens and empower them to demand better service delivery and good governance. BudgIT provides an in-depth analysis of local budgets so that advocates may make informed decisions.

produced by BudgIT to provide information on budgets and public data issues. BudgIT US hereby certifies that all the perspectives expressed in this document accurately reflect our analytical views, which we believe are reliable and fact-based. While reasonable care has been taken in preparing this document, no responsibility or liability is accepted for errors or any views expressed herein by BudgIT US for actions taken as a result of the information provided in this report.

Disclaimer: This report has been

■ usoffice@budgit.org

+240-784-3645

www.budgit.us

BudgIT operates in Nigeria, Sierra Leone, Liberia, Ghana, and Senegal.



## A Quick Review of the Approved 2023 Chicago Budget

The Chicago 2023 budget is designed to help the City recover from past economic setbacks from the COVID-19 pandemic. The Mayor, Lori Lightfoot, highlighted the City's priorities and shared that the 2023 budget will focus on making transformative investments to keep Chicagoans safe, revitalize local communities, and care for vulnerable groups.

The \$16.4 billion 2023 'Stability Budget' supports investments such as camera systems, mental health, and first responders to enhance public health and violence prevention and reduction, with allocations towards programs that help at-risk youth, street outreach

efforts, and re-entry supports. This year, the City acknowledges the prevailing challenges and vows to extend continued support for the health and well-being of its residents by investing in affordable housing, homelessness prevention, continued mental health services. and reproductive healthcare. With the implementation of flagship programs like INVEST South/West to revitalize neighborhoods and commercial corridors on the South and West Sides.

While the City managed to avoid hiking property taxes, it was able to generate robust revenue from local taxes, proceeds, and local non-taxes.

## Fiscal Framework

**Projected City Revenue** 

Grand Total\*
\$16.38bn

1.3% decrease from previous year

Projected City Revenue













#### **Expenditures**



Expenditures













<sup>\*</sup>Proceeds of debt issuance funds (\$1,563.9 million) are deducted from the City Funds to reflect the appropriation for the year 2023 accurately.

# Where will the Money come from?

#### Revenue

This is the money that a government collects from taxes, fees, grants, and other sources. It is used to finance government projects and provide services such as education, healthcare, and infrastructure. The government generates its revenue from two primary sources: Local funds (Corporate funds, special revenue, pension funds, enterprise funds, and debt service funds), and grants funds. This year, the City of Chicago is projected to earn \$16.4 billion to

run the 2023 spending plan. See the breakdown of its sources of revenue below.

The City of Chicago makes its most significant revenue from Corporate Funds. The Chicago Corporate Fund is the general operating fund of the City of Chicago. The Corporate Fund's main revenue sources are local taxes, Proceeds and Transfers In, Intergovernmental Revenue, and Local Non-Tax Revenue.

### Where will the money come from?

## Grand Total \$16.38bn

1.3% decrease from FY2022 budget








### **Revenue-Corporate Funds**



## Components of Corporate Funds

#### **Corporate Funds-Local Tax Revenue**

Local Taxes include the Municipal Public Utility Tax, Chicago Sales Tax, Transactional Taxes, Transportation Taxes, Recreation Taxes, and Business Taxes.



## **Corporate Funds-Proceeds and Transfers in**

Proceeds and Transfers In include money from the sale of assets, grants, and other sources.




## Corporate Funds-Intergovernmental Revenue

Intergovernmental Revenue includes money from the State of Illinois and the Federal Government.



### **Corporate Funds-Local Non-Tax Revenue**

Local Non-Tax Revenue includes money from fees, fines, and other charges.





## Project City Revenue-Special Revenue Funds

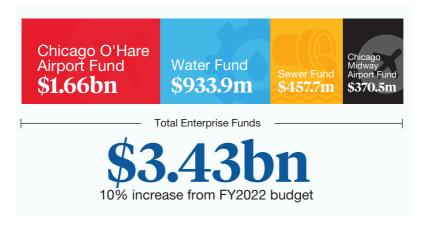
Special Revenue Funds	2023 Approved
Vehicle Tax Fund	\$254.4m
Emergency Communication Fund	\$183.1m
Library Fund	\$139.3m
Motor Fuel Tax Fund	\$126.5m
CTA Real Property Transfer Tax Fund	\$93m
Garbage Collection Fund	\$61.7m
Neighborhoods Opportunity	\$54.1m
Special Events and municipal Hotel Operators' Occupation Tax Fund	\$46.1m
Affordable Housing Opportunity Fund	\$34.2m
Chicago Police CTA Detail Fund	\$30m
Foreign Fire Insurance Tax Fund	\$27.1m
Tax Increment Financing Administration Fund	\$16.8m
Houseshare Surcharge- Homeless Services Fund	\$12.9m
Citywide Adopt-a-landmark Fund	\$11.6m
Local Impact Fund	\$11.5m

## Project City Revenue-Special Revenue Funds

Special Revenue Funds	2023 Approved
Houseshare Surcharge - Domestic Violence Fund	\$10.5m
Cannabis Regulation Tax	\$9.8m
Chicago Parking Meter Fund	\$6.5m
Controlled Substances Fund	\$0.1m
\$1.13b  15.9% increase from FY2022  — Total Special Revenue Funds	budget



### Projected City Revenue -Enterprise Funds



## **Projected City Revenue - Grants**

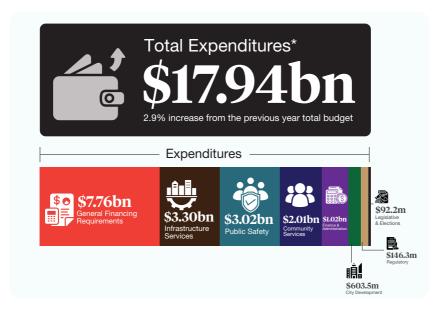


## Where Will The Money Go?

#### **Expenditure**

This is the amount a government spends on goods and services, including transfer payments. The City funds of \$17.94 billion are distributed among the City departments, which are grouped into the following functional areas: Finance and Administration, Legislative and Elections, City Development,

Community Services, Public Safety, Regulatory, and Infrastructure Services. And expenditures such as pension contributions, debt service, and employee healthcare are budgeted separately from City departments and accounted for under the General Financing Requirements category.



# **Expenditure By Department**

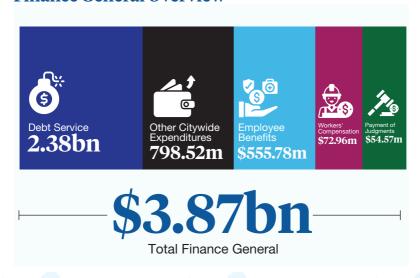
## **Expenditures- General Financing Requirements**



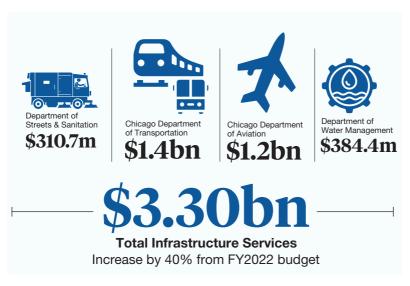
#### General Financing Requirements-Pension Funds



#### General Financing Requirements-Finance General Overview




## **Expenditures- Infrastructure Services**

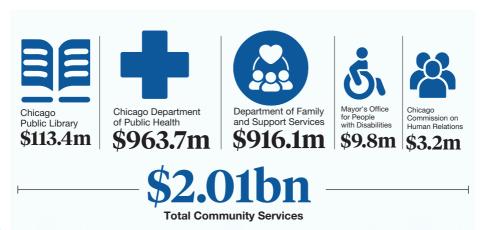





#### **Expenditures-Public Safety**



### **Expenditures-Community Services**



## **Expenditures- Finance and Administration**



## **Expenditures-City Development**





Department of Housing

\$323.8m



Department of Planning & Development

\$208.4m

\$603.5m

## City Capital Improvement Program (CIP) Funding 2022-2026

The City's Capital Improvement Program is a standalone five-year spending plan set aside to improve or replace long-lasting infrastructure and facilities, such as roads, bridges, water mains, facilities, and pavements. This fund is updated annually based on recent revenue estimates and project priorities. The current projection stands at \$12.85 billion for 2022 to 2026.



Source: 2022-2026 CIP Book

## City Capital Improvement Program (CIP) Funding 2022-2026



Source: 2022-2026 CIP Book





